Kan Uber være en forlengelse av offentlig transport?

Jonna Heikkinen, Uber Transit Mobility Lunch | 1 November 2022

Uber

DRT operations teams face common challenges









Manage Ridership

Decrease Trip Costs

How do I address peak hours and increasing population along with my ridership while I'm already struggling recruiting drivers? How can I decrease my cost per trip while my budget is decreasing or staying flat?

Equity & Accessibility

How to meet a commitment to meet the transit needs of the entire public, including those living in difficult to serve areas (low density)?

Improve Rider Experience

How can I reduce wait times and easily accommodate same-day bookings?

Uber's approach to fleet sizing considers two different models

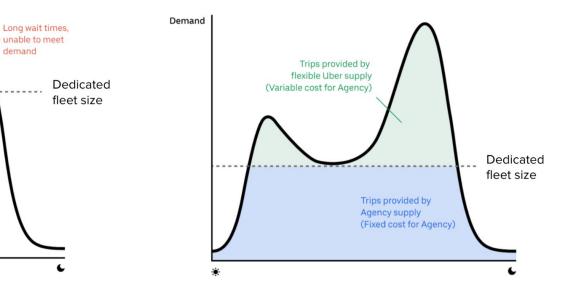
Option 1: Dedicated fleet model with a fixed number of fleet vehicles

Fleet underutilized during low peak times,

driving high costs for

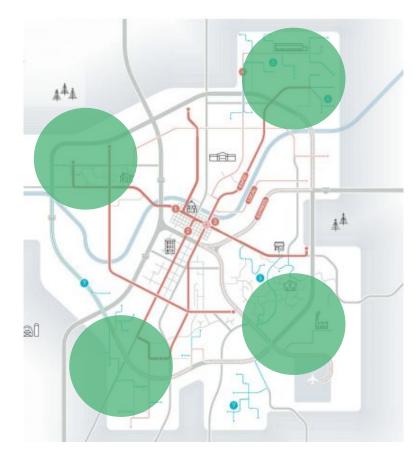
agencies

Option 2: Dedicated fleet model with the ability to mix excess trips to Ride-Hailing and Taxis



۲

Demand



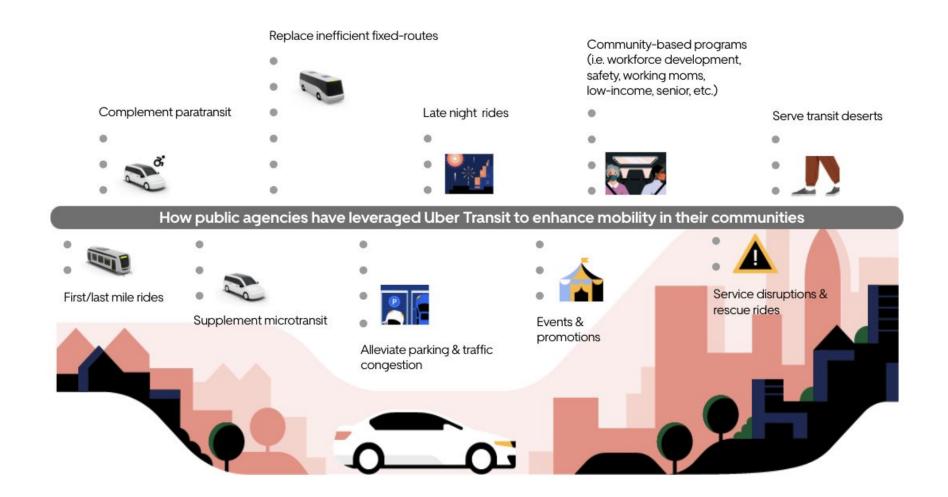
Uber Transit is a provider of a non-dedicated on-demand public transport solutions **to complement local fixed-route transit services.**



<10 Passengers /Vehicle Revenue Hour

Complement with Uber Transit

- First Last Mile
- Complement DRT/Paratransit
- Late Night Rides
- Low Demand Areas and Hours
- Transit Deserts



We've partnered with over 60 Transit Agencies globally

Working with transit, a selection of the partners we support today include:



Innisfil Transit Ontario, CAN



WMATA Washington, DC



Miami Dade Transit Miami, FL



PSTA St. Petersburg, FL



DART

Dallas, TX



IndyGo Transit Indianapolis, IN



DART Des Moines, IA



Metro Rio Rio de Janeiro, BR



MBTA Boston, MA



RTD San Joaquin, CA



Tri Delta Contra Costa, CA



MARTA Atlanta, GA



PBOT Portland, OR



LAVTA Livermore, CA



Canberra Metro Canberra, AUS



Comet Columbia, SC



Transport Canberra Canberra, AUS



MTMA Mountain View, CA

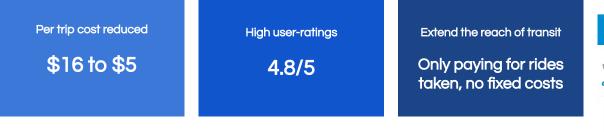
First Last Mile & On-Demand

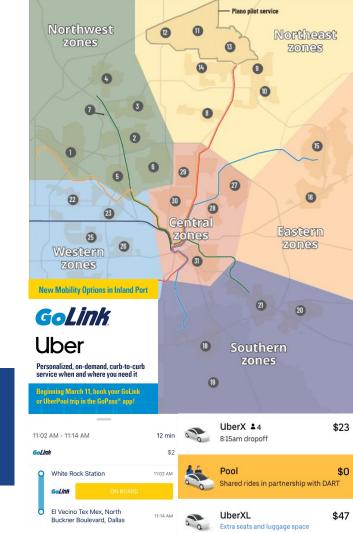
Dallas Area Rapid Transit (DART), Texas

- 32 unique DRT and FLM on-demand zones operating a hybrid fleet of DART + Uber Pool vehicles
- Avg. program cost per trip \$16
 - Avg. cost on Uber Pool \$4.63
 - 30% of trips go on UberPool, 70% on agency-supplied vehicles
- Avg. trip length is 3.5 miles

Integrated with DART's GoPass MaaS App:

In addition to being able to order a trip in the Uber App, riders can access on-demand rides in GoPass®, DART's all-in-one travel tool through an API integration.



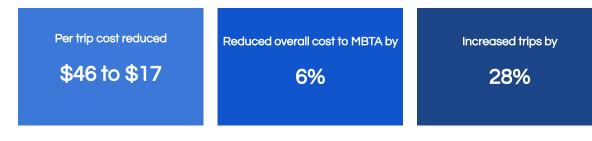


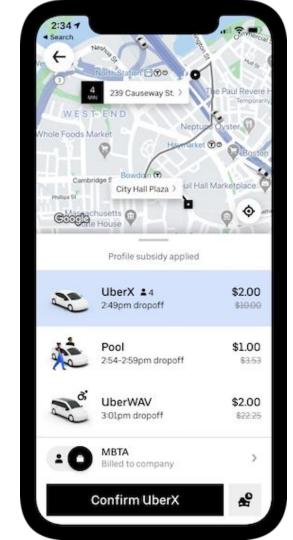
Empower Paratransit Operations with a Diversified Supply Model

Massachusetts Bay Transit Authority (MBTA), Boston, MA

The MBTA program with Uber offers an on-demand transit service to RIDE paratransit customers. Riders can book MBTA specified # of weekly trips right from their smartphones instantly, or by calling the MBTA call center.

- Fares as low as \$2
- Shorter wait times and faster trips with instant, same-day booking
- Access to wheelchair-accessible vehicles

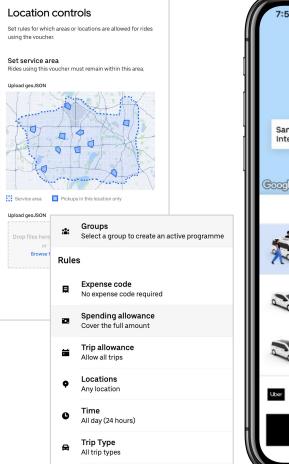


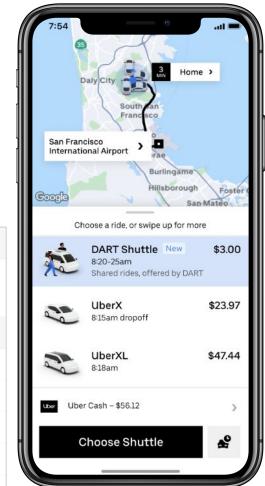


Uber Profile

Uber Profile allows transit agency to provide subsidized on-demand trips to specific customers.

- Full flexibility and control with the transit agency
- Possibility to set variety of subsidy rules for the local transit programs
- Billing and record keeping easy through downloadable monthly invoices and trip level data
- Programs can be made available at the local Transit/MaaS app and/or Uber app





Uber Central

A call center solution that **enables transit agency to book Uber rides on behalf of riders** and monitor active trips in real-time.

- This can be used for riders without a smartphone or a credit card
- Only requires text messages, rich web view available

			+ New ride		Today's rides	
			T New Hoe			
			Today's rides	7	Awaiting pickup	
			Awaiting pickup	1	Pickup in 5 min Estimated dropoff 11:58 A	
	9:41 AM	100% 💼	In progress	2	Christiane Thor 517-548-4152	
<		(i)	Completed	3		
N	832-730-4105	C	Upcoming	1	ngin S	
	uto Co. set up an				Clay St	
Uber ride for you! By taking this trip, you're agreeing to			iture rides	4	california St	
Uber's terr uber.com/t	ns erms. Reply STOP		rafts	2	pine St Austin St	
	ure messages.		ist rides	256	stanoor Stein Post St	
	l arrive in 4 min in				2 5	
driver will o	ivic (JFKL4A). Your only wait 2 minutes				×	
after arrivir 155-829-2	ng. Contact 1111. View:				\$12.57	
https://trip uSa	.uber.com/HhxclKJ				10 min ride 1.1 miles Uber X	
					Note to driver	
Need help?	is arriving now. ? Contact support				Rider will meet you at the curb under the bin awning,	
here: t.uber.com/chelp and reference license plate:			sit help center		Internal memo	
7EPN749 a 1290e8f.	and trip ID:		rms and Conditions vacy Policy		HDS2018	
	A Text Messag			_	-	

Gray Honda Civic

Geory St

Niah C.

Uber X | Gray Honda Civic RMM723

Requested by Brian Williams

Sam M.

Pickup 44 Van Ness Ave

Cedar St

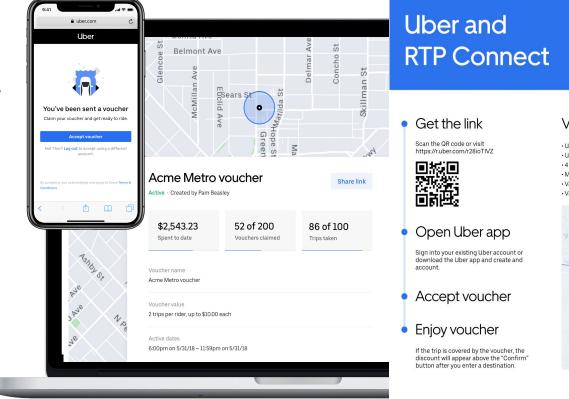
Pick up

~

Uber Voucher

Transit Agencies can **create vouchers** in our web-based solution and distribute those via desirable channels.

• For example during service disruptions



Uber X only
Up to \$10.00 off each trip
4 trips per day
Mon - Fri (6:16AM - 10:00PM)
Valid until January 31, 2020
Valid in the highlighted area below:



Data insights for the future planning

System administrators get access to a **web-based dashboard** to manage and monitor the operations in real-time.

Jim H. Uber Movement for Transit Scrantor Custom Metrics ... 6 \rightarrow Filter ✓ 0.12% **^0.20% ^**0.29% 31 A Agency 6.5m 720 of 2k 3.15 Totos Transportation Agency Budget spent 0 Vouchers claimed Average miles per trip 🕕 Feb 1/2020 - Aug 31/2020 Feb 1/2020 - Aug 31/2020 Feb 1/2020 - Aug 31/2020 Partnership type All distantiation of Average by time Geospatial Metrics Filter the map below by clicking the filter icon on a metric card Weekly average 918 30 ~ 0.31% 410 ~0.07% **^**0.23% ĴĴ Total no. of trips Unique riders ★ First trips Date-Time Range (Up to 3 Months) 2/01/20 → 8/31/20 × n Trip Start Trip End ***** + . Drop-off activity (Destination)

NEW: Sustainability metrics

Gain visibility

Understand the carbon emissions resulting from your organisation's transit programs. Incorporate the data into your reporting or use it to set emissions goals.

Track progress

Track emissions to gauge climate impact over time and evaluate your progress toward a more sustainable future.

Turn insights into action

Make more sustainable decisions and encourage your riders to opt for greener ride options when appropriate.

Uber for Business			😗 Help 🍕			
Home Travel programs Meal programs Vouchers	Sustainability Globally, more than 1,460 organizations have set a science-based emissions reduction target. We recognize that climate is a team sport and as such are proud to serve as a sustainability partner for our clients worldwide. Learn more. April - June 2022 Netherlands					
Gift cards Central People Insights General	Total "low-emission" trips () 345 Updated on April 14, 904am	Total kgC02 emissions 978	Avg. gC02 emissions/mile 220.1			
Suttainability Programs Billing	Emission charts	Avg CO2 emissions/mile				
	Sustainability at Uber Our pledge to the world We want Uber to be the cleanest platform on earth because for our consumers, cities and business. To that end, Uber is become a zero-emissions mobility platform by 2030 in Euro America, and globally by 2040. Read more →	it's the right thing committed to pe and North SPE Eur Our	a Report 2022 > mate Assessment and formance Report 2021 > MRU Partnering to electrify in per report r Climate Pledge > backing congestion: causes, acts and solutions			
	Triving a green recovery Bri Sept 2020 Read more → The section of	Tes 28ti	y your next Uber might just be a la 1. Jun 2022 ad more →			

Travel benefits with a positive impact on sustainability

Sustainable options for riders: **Uber Green** and **Uber Comfort Electric** **\$800M commitment** to help more drivers transition to EVs Ground-transportation **sustainability metrics** for businesses Pledge to become a zero-emission rides platform by 2040

Thank you!

Jonna Heikkinen Public Transit Partnerships EMEA jonna.heikkinen@uber.com



